
# Databases in Biosciences

Kei Cheung, Ph.D. Professor Department of Emergency Medicine Yale Center for Medical Informatics

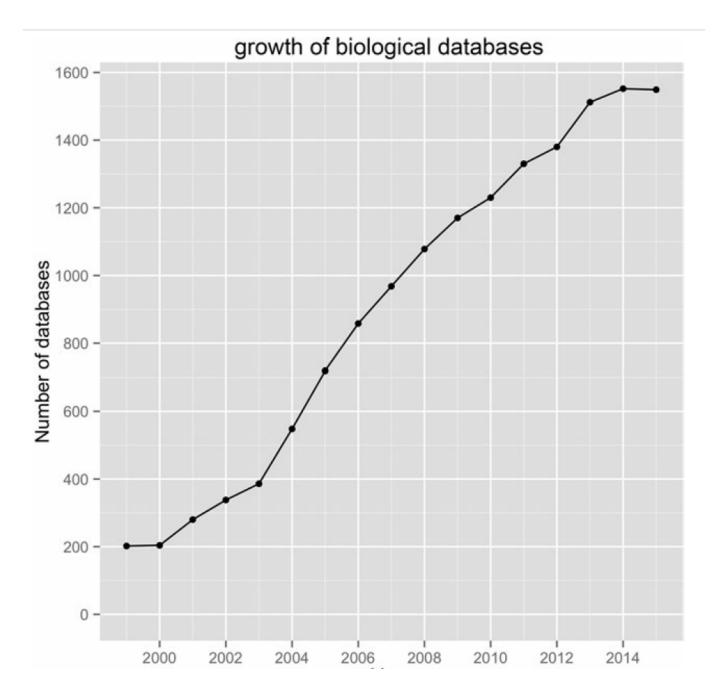
CBB 752 (2/1/2017)

#### Healthcare and life sciences data sources

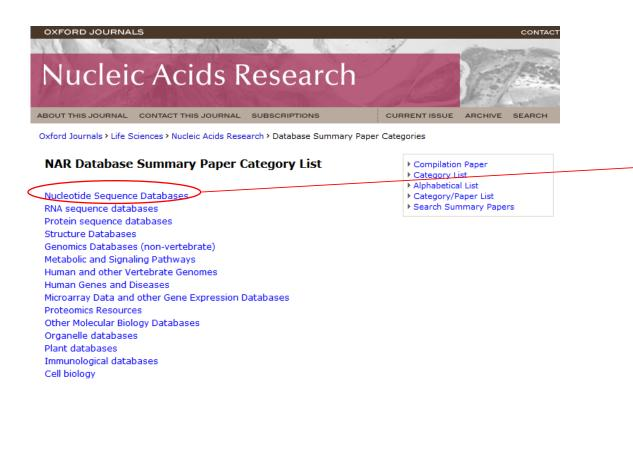


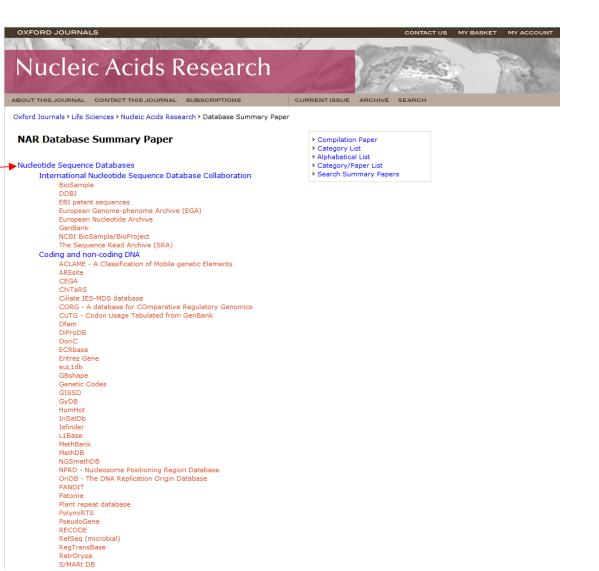
3Vs:

- Volume high-throughput technologies
- Variety diverse data types, different formats, structured vs. unstructured data
- Velocity data streaming

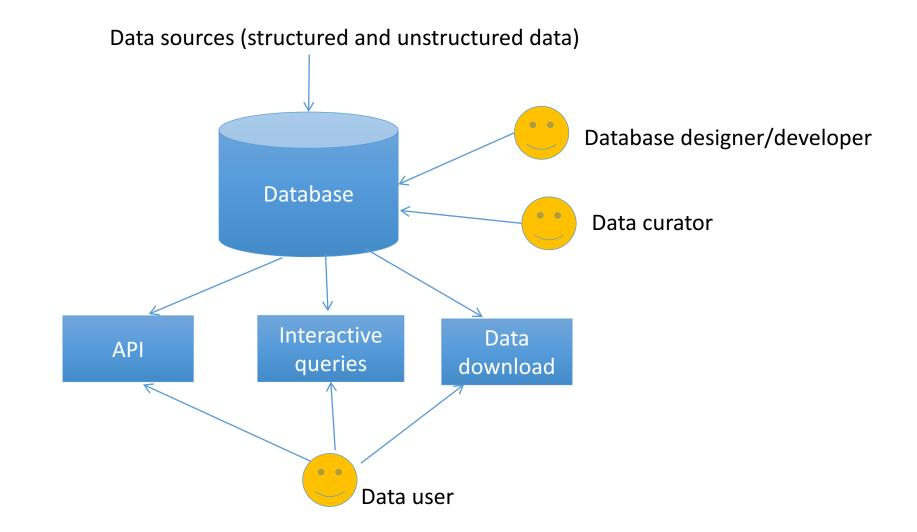


#### It is now: nearly 2,000 databases in 2016!





#### Database ecosystem



#### What is a database?

- It's not just a file
- It's not just an Excel spreadsheet
- It's an organized collection of related information that can easily be accessed, managed, and updated

## Difference between Spreadsheet and Database

Spreadsheet	Database
Data analysis	Data management
Mathematical calculation	Structuring data and querying data to create subsets
Typically single user	Database management with multiple users
Formatting and chart display	Reports for data summarization
Limited in scale	Scalable



Worksheet size:

Column width:

1,048,576 rows by 16,384 columns

255 characters

Total no. of characters that a cell can have: 32,

32,767 characters

#### Some key database concepts

- **Data integrity** is the assurance that data are correct and consistent (data correctly reflects the real world)
- Data redundancy occurs if data are duplicated between files
- Data dependency defines linkage between data files and their order of entry
- Data security refers to data being protected so that only authorized personnel can access them
- **Data quality** defines how well the data fits its intended uses in operations, decision making and planning

## Relational database (SQL database)

- The relational model was introduced by E.F. Codd in 1970, which is based on the mathematical set theory
- A relational database management system (RDBMS) is a computer application (software) of the relational data model (e.g., MS SQLServer, MySQL, Oracle, ...)
- Relational databases have widely been used to manage data in different domains

## Components of Relational Database

- A table (relation) represents some class of objects (e.g., patients, doctors, drugs, hospitals)
- Each table consists of columns (attributes) and rows (tuples).
  - Each column represents some attribute of the object represented by the table (e.g., patient id, patient name)
  - Each row corresponds to an instance of the object represented by the table (e.g., each row in the Patient table represents a patient who has a specific patient id and name.)

#### How to organize data into tables

#### Keys

- Primary key: Every table should have a primary key comprising a single or multiple columns that contain unique values. A primary key is the unique identifier of a table row (e.g., "sample id" is the primary key for the Sample table)
- Foreign key: it is a key taken from a different table. For example, in the Experiment table, the "sample id" is the foreign key to the Sample table.

#### Addition, Deletion and Modification Anomalies

<u>Student ID</u>	Name	Address	Subject
401	Adam	Noida	Biology
402	Alex	Panipat	Math
403	Stuart	Jammu	Math
404	Adam	Noida	Physics

#### Normalization

- Normalization is a *process* in which we systematically organize columns and tables to eliminate anomalies due to data redundancy
- It involves decomposing a (de-normalized) table into less redundant (smaller) tables without losing information
- The objective is to isolate data so that additions, deletions, modifications
  of data can be made in just one table and then propagated to other tables
  using foreign keys.
- Normalization is a trade-off between data redundancy and performance.
  - Normalizing a table reduces data redundancy but introduces the need for joins when all of the data is required for a report query.
- Normal Form: A set of tables free from a certain set of addition, deletion and modification anomalies.

## **Different Normal Forms**

- First normal form (1NF)
- Second normal form (2NF)
- Third normal form (3NF)
- Boyce-Codd normal form (BCNF)
- Fourth normal form (4NF)
- Fifth normal form (5NF)
- Domain-Key normal form (DK/NF)

• ...

#### First Normal Form

- Each column value must be a single value only.
- All values for a given column must be of the same data type.
- Each column name must be unique.
- The order of columns is insignificant
- The order of the rows is insignificant
- No two rows in a table can be identical.

## First Normal Form Example

ID	Student	Age	Subject
401	Adam	15	Biology
404	Adam	15	Physics
402	Alex	14	Math
403	Stuart	17	Math

#### Second Normal Form

- A table is in second normal form (2NF) if it is in 1NF and if all of its non-key columns are dependent on all of the *key*.
  - A table is in second normal form if it is free from partial-key dependencies
- Tables that have a single column for a key are automatically in 2NF.
  - This is one reason why we often use artificial identifiers (non-composite keys) as keys.
- To achieve second normal form, we may need to split a table into multiple tables and match rows between tables using primary and foreign keys

## Second Normal Form Example

Student	Age
Adam	15
Alex	14
Stuart	17

Student	Subject
Adam	Biology
Adam	Physics
Alex	Math
Stuart	Math

## Third Normal Form

- Every non-primary key column must be dependent on primary key
- There should not be the case that a non-primary key column is determined by another non-primary (*transitive dependency*)
  - Student (ID, Name, DOB, City, State, Zip)
- A table is in 3NF if the following are true:
  - it is in 2NF
  - All transitive dependencies (Zip->City) are removed

Student (ID, Name, DOB, Zip)

Address (Zip, City, State)

#### Entity Relationship Diagram (ERD)

#### What is ERD

- It is a data model associated with a diagrammatic method (P. Chen 1976) used to conduct/view data modeling
- It describes the attributes of and the relationship between entities (data objects)
- DBA uses ERD to perform data modeling and explain the diagram to stakeholders

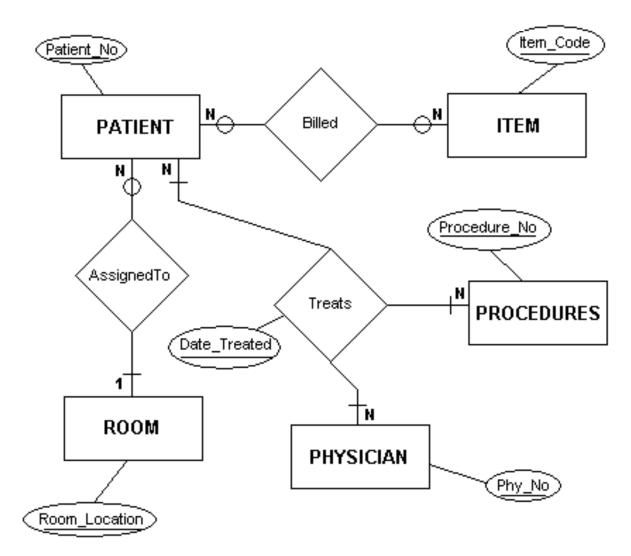
## Primary Components of ERD

- Entity represents a collection of objects in the real world (e.g., person, place, event)
- Attribute is a named property or characteristic of an entity
- Relationship is an association between the instances of one or more entities

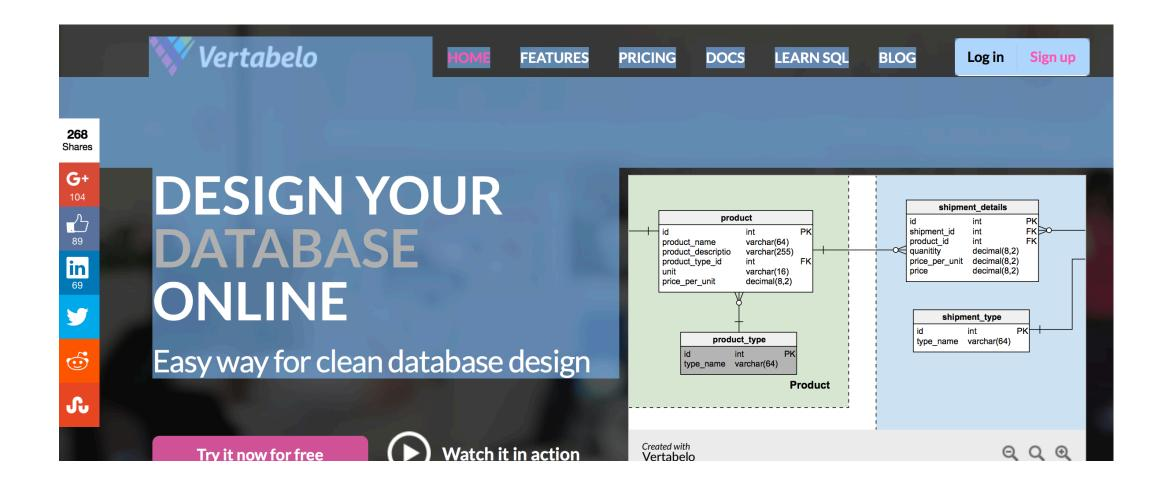
## Relationship Cardinality

- It expresses the minimum and maximum number of occurrences of one entity for a single occurrence of the other
  - One-to-One (1:1)
  - One-to-Many (1:N)
  - Many-to-Many (M:N)

## Example ERD (Hospital Database)



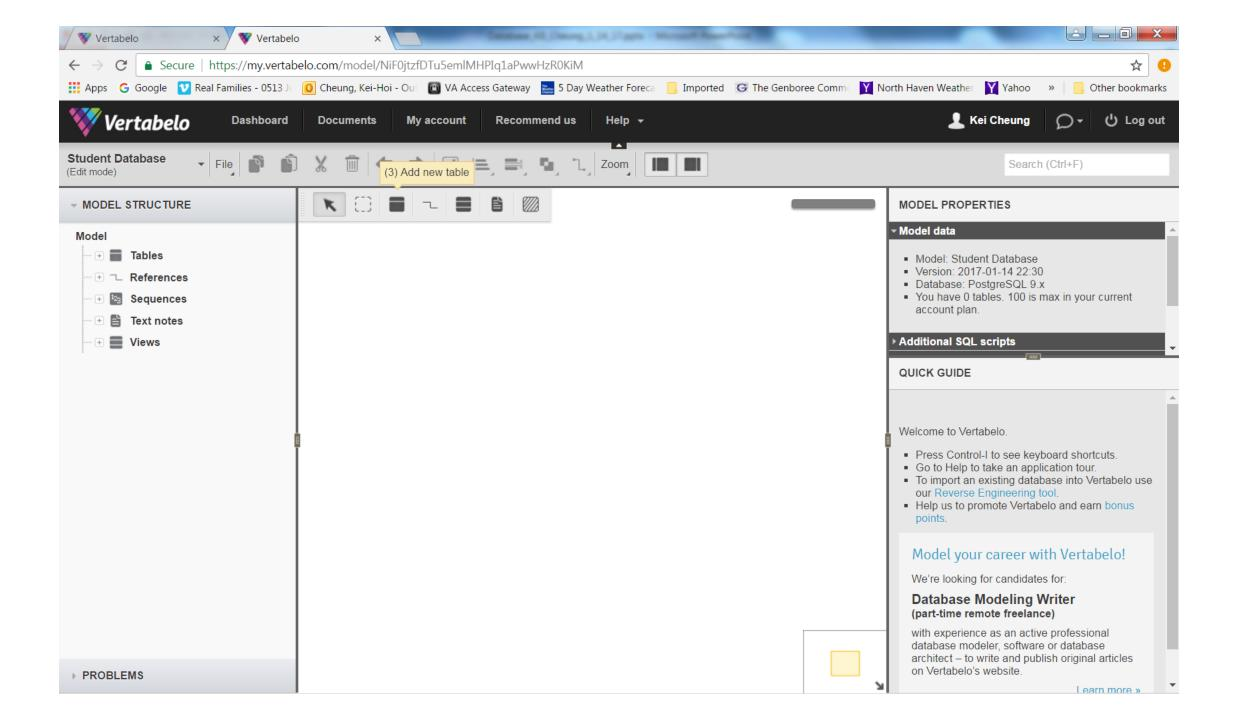
#### Vertabelo Demo

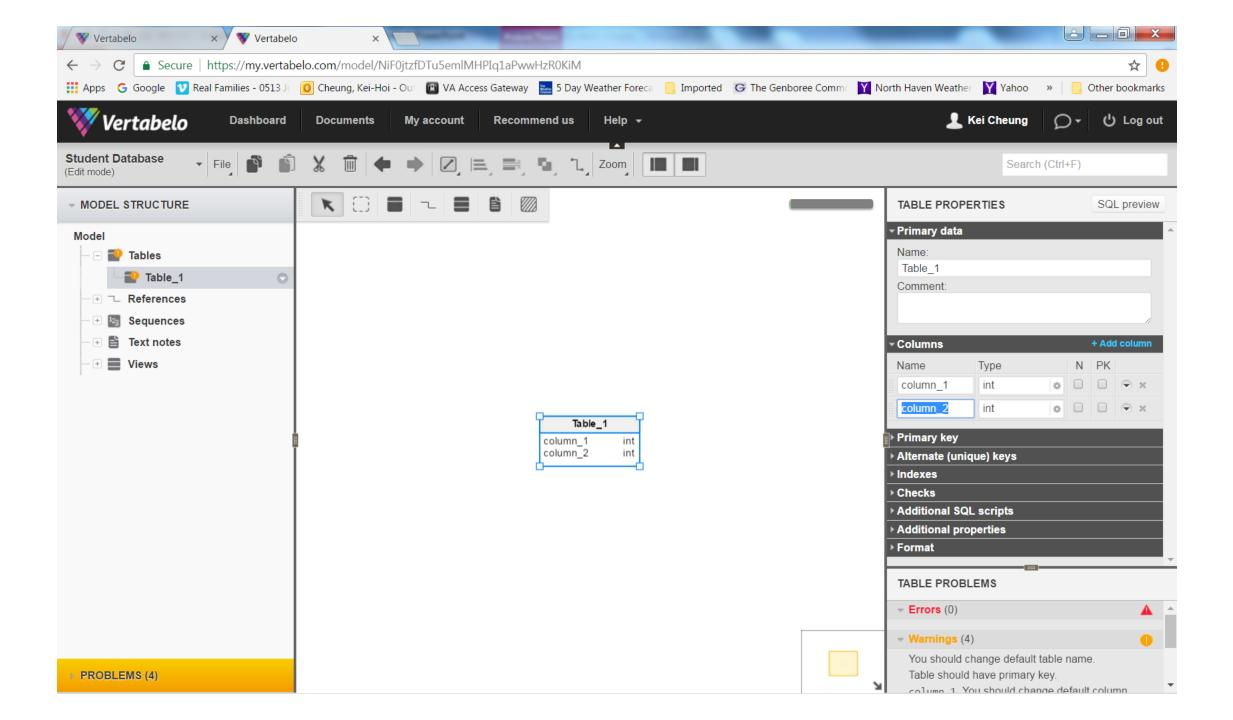


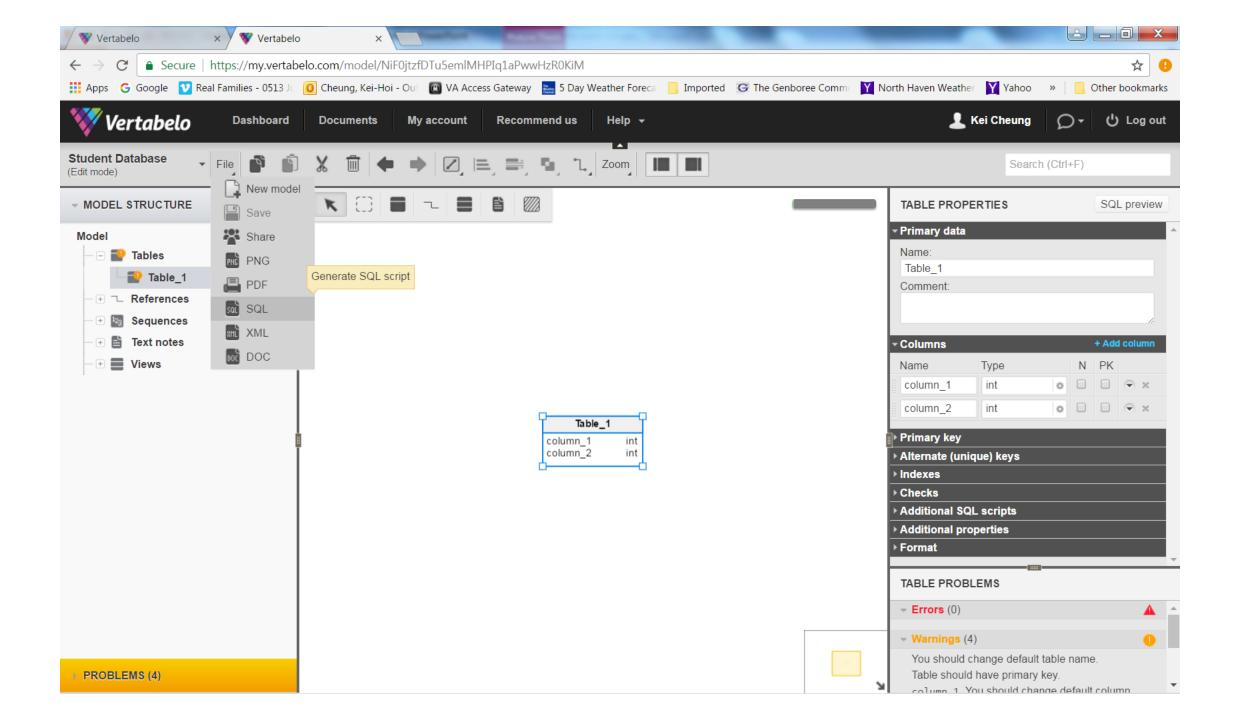
Vertabelo ×	Max Millerghanan M	and the second se		
$\leftarrow$ $\rightarrow$ $C$ $\blacksquare$ Secure   https://my.vertable	elo.com/drive#			۴ 🕁 🕒
🛗 Apps 🛛 G Google 🚺 Real Families - 0513 Ju	🚺 Cheung, Kei-Hoi - Out 🛛 🔟 VA Access Gateway 🛛 💺 5 Day Weather Foreca	📙 Imported 🛛 Ġ The Genboree Commo 🛛 🍸 No	orth Haven Weather 🛛 🍸 Yahoo	» 📙 Other bookmarks
Vertabelo Dashboard	Documents My account Recommend us Help 🗸		💄 Kei Cheung	Q - Ů Log out
My Vertabelo	My Vertabelo		My Vertabelo	
💼 cbb750				
Shared	Name 💌	Owners	Activity	Details
Recent Trash	C cbb750	Kei Cheung		
	MongoDB demo database	Kei Cheung	You edited test2_create.sc 2017-01-14 22:24	<b>1</b> 1.
	MySQL demo database	Kei Cheung	You added sql_script test2_create.sql to cbb750	
	MySQL demo database model	Kei Cheung	2017-01-14 22:24	
	Sample database conversation	Kei Cheung	You edited test2. 2017-01-14 22:24	
Ī	test2	Kei Cheung		
			You added database mode 2017-01-14 22:22	el test2 to cbb750.
			You edited test2. 2017-01-14 22:19	
			You added database mode 2017-01-14 22:16	el test2 to this item.

Vertabelo ×	ATTRACT OF A DESIGN AND	starting the second secon		
$\leftarrow$ $\rightarrow$ $C$ $\triangleq$ Secure   https://my.vertal	belo.com/drive#element/zP	Plbb1n2cwBHgjGIClSuScCpThE0MF1J	무 ☆ 🤒	
🗰 Apps 🛛 Google 💟 Real Families - 0513 Ju	🚺 Cheung, Kei-Hoi - Out	🔟 VA Access Gateway 🛛 🚬 5 Day Weather Foreca 🛛 📙 Imported 🛛 🐼 The Genboree Commo 🛛 🍸	North Haven Weather 🛛 Yahoo 🛛 » 📔 Other bookmarks	
Create new document	Documents My a	ccount Recommend us Help <del>→</del>	💄 Kei Cheung 💭 - Ů Log out	
My Vertabelo	My Vertabelo > cbb750	0	cbb750	
💼 Shared	Name 💌	New document ×	Activity Details	
Trash	test		You edited test2_create.sql.	
	test2	Vertabelo database model Create	2017-01-14 22:24	
	test2_create.sql		You added sql_script test2_create.sql to this item.	
		Vertabelo Talk Create	2017-01-14 22:24	
	<b>I</b>		You edited test2.	
		Database connection Create	2017-01-14 22:24	
			You added database model test2 to this item.	
		SQL script Create	2017-01-14 22:22	
		Online MySQL database Create	You edited test.	
			2017-01-14 22:15	
			You edited test.	
			2016-11-22 13:06	

Vertabelo × Vertabelo	×	PARTIE	-	_	
$\leftrightarrow$ $\rightarrow$ <b>C</b> $\triangleq$ Secure   https://my.vertabelo.c	com/create-new-model				☆ 🚦
🗰 Apps 🕝 Google 💟 Real Families - 0513 Ju 🚺	Cheung, Kei-Hoi - Out 🛛 🔟 VA Acce	ss Gateway 🛛 🔚 5 Day Weather Foreca	📙 Imported 🛛 🕝 The Genboree Commo	Y North Haven Weathe	r 🍸 Yahoo 🔹 📙 Other bookmarks
Vertabelo Dasi	nboard Documents M	y account Recommend us	Help 🗸	💄 Kei Cheung	💭 🕶 ပြံ Log out
	Create nev	v model			
	Choose your databas	e engine and click Start mod	eling button		
	◆ Model name:	Student Database			
	★ Database engine:	PostgreSQL 9.x	IBM DB2 9.7		
		Oracle Database 11g/12c	Microsoft SQL Server 2012 & 2014 & 2016		
		MySQL 5.x	HSQLDB 2.3.x		
		SQLite 3.x			
	◆ Initial model:	Empty Example From	SQL From Vertabelo XML		
		Start working with an empty diagr	am.		
		START MODELING			
		[ <b>◆</b> ] Obligatory fields			







#### On-Line Transaction Processing (OLTP)

#### What is OLTP?

- It is a class of information systems (e.g., databases) that facilitate and manage transaction-oriented applications, typically for data entry and retrieval transactions
- A database that is based on a normalized relational model is considered an OLTP application. It supports the following transactions:
  - Insert new rows
  - Update existing rows
  - Delete rows
  - Select rows

## Structured Query Language (SQL)

- It is a standard programming language for creating (CREATE) relational databases and tables as well as retrieving (SELECT), adding (INSERT), deleting (DELETE) and updating (UPDATE) data in a relational database
- It is compliant with ANSI and ISO standards

#### SQL Statement (CREATE DATABASE/TABLE)

CREATE DATABASE Patient\_DB;

CREATE TABLE Patient\_DB.Patient

ID int, Name varchar (50), Address varchar (250), Age smallint Sex varchar (2)

);

#### **INSERT Statement**

INSERT INTO Patient\_DB.Patient(ID, Name, Address, Age, Sex)VALUES (1, 'John Doe', 'XYZ', 40, 'M')

...

ID	Name	Address	Age	Sex
1	John Doe	XYZ	40	Μ
2	Jane Smith	ABC	34	F
3	Mary Queen	PQSRT	46	F
4	Mike Lee	DWQER	60	М

#### **UPDATE** Statement

UPDATE Patient\_DB.Patient SET AGE=41 WHERE ID=1

ID	Name	Address	Age	Sex
1	John Doe	XYZ	41	Μ
2	Jane Smith	ABC	34	F
3	Mary Queen	PQSRT	46	F
4	Mike Lee	DWQER	60	Μ

#### **DELETE** Statement

DELETE Patient\_DB.Patient WHERE Name='Mike Lee'

ID	Name	Address	Age	Sex
1	John Doe	XYZ	41	Μ
2	Jane Smith	ABC	34	F
3	Mary Queen	PQSRT	46	F

SELECT ID, Name, Age, Sex FROM Patient\_DB.Patient WHERE Age>=40 ORDER BY Age

ID	Name	Address	Age	Sex
1	John Doe	XYZ	40	Μ
2	Jane Smith	ABC	34	F
3	Mary Queen	PQSRT	46	F
4	Mike Lee	DWQER	60	М

# SELECT Statement (Aggregation)

SELECT Sex, avg(Age) FROM Patient\_DB.Patient GROUP BY SEX

Results: M 50 F 40

ID	Name	Address	Age	Sex
1	John Doe	XYZ	40	Μ
2	Jane Smith	ABC	34	F
3	Mary Queen	PQSRT	46	F
4	Mike Lee	DWQER	60	Μ

## SELECT Statement (JOIN)

SELECT A.\*, B.Report\_Text

FROM Patient\_DB.Patient AS A

INNER JOIN Patient\_DB.LabTest. AS B

ON A.ID = B.Patient\_ID

 ID	Name	Address	Age	Sex
1	John Doe	XYZ	40	Μ
2	Jane Smith	ABC	34	F
3	Mary Queen	PQSRT	46	F
4	Mike Lee	DWQER	60	Μ

 Patient_ID	ID	Report_Text
1	1	
1	2	

# Other Types of SQL Statements

- TRUNCATE TABLE
- DROP TABLE
- CREATE VIEW
- CREATE INDEX (boost query performace)
  - Full-Text index (e.g., part of MS SQLServer)

# From OLTP to OLAP (On-Line Analytical Processing)

## **OLAP** Overview

- OLTP databases are tuned to small/medium size of data with relatively simple queries
- Some applications use fewer but more time-consuming analytic queries
- New architectures (data warehouses) have been developed to handle such analytic queries efficiently (De-normalization)

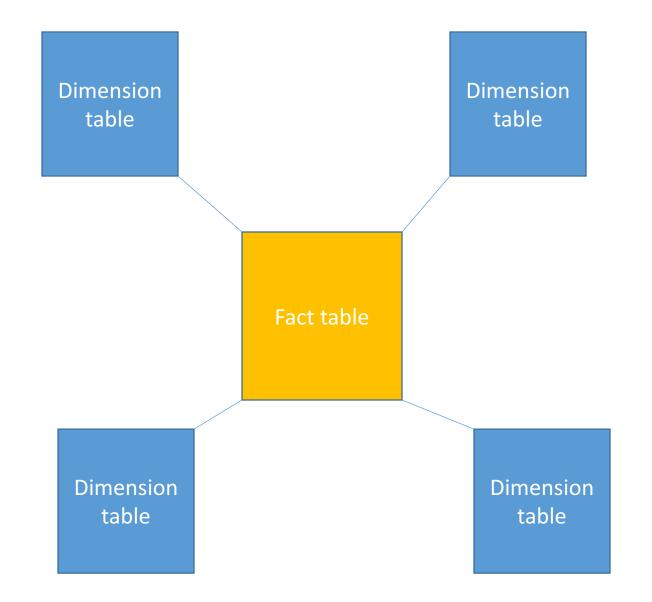
## **OLAP** Example Queries

- Amazon analyzes purchases by its customers to identify products of likely interest to customers
- Analysts at Wal-Mart look for merchandise items with increasing sales in some region

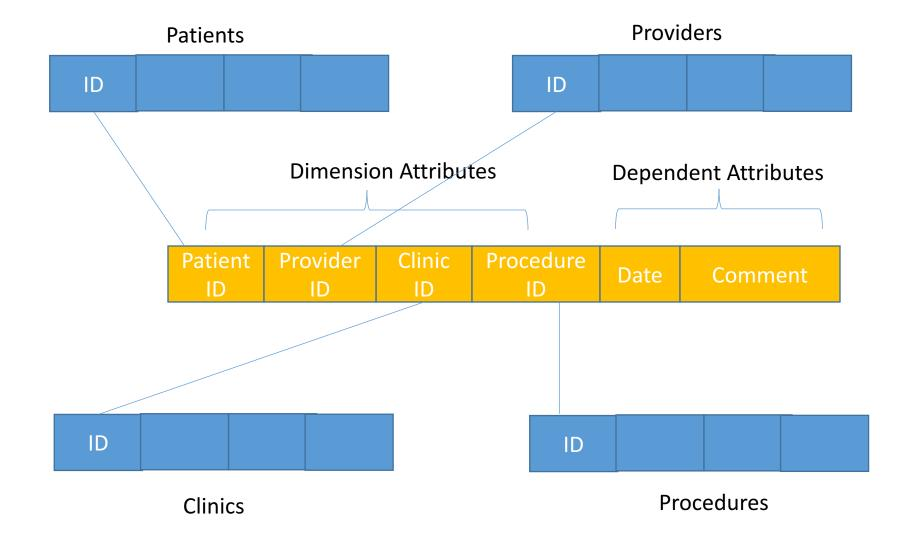
## Data Warehouse

- The most common form of database integration
  - Copy source databases into a single database (data warehouse)
  - Update the data warehouse periodically (in batch mode)
  - Support analytic queries using a dimensional data model (vs. a normalized entity-relationship model)
- Example: VA CDW

#### Star Schema



# Star Schema Example



# Example Queries

- Compare numbers of patient visits across different clinics for a given year
- Which are the top 10 most performed procedures among all clinics from 2010 to 2014

# Beyond SQL

- NoSQL (graph databases like NEO4J, document databases like MongoDB)
- Semantic Web (standards for linked data and ontologies)

# The End